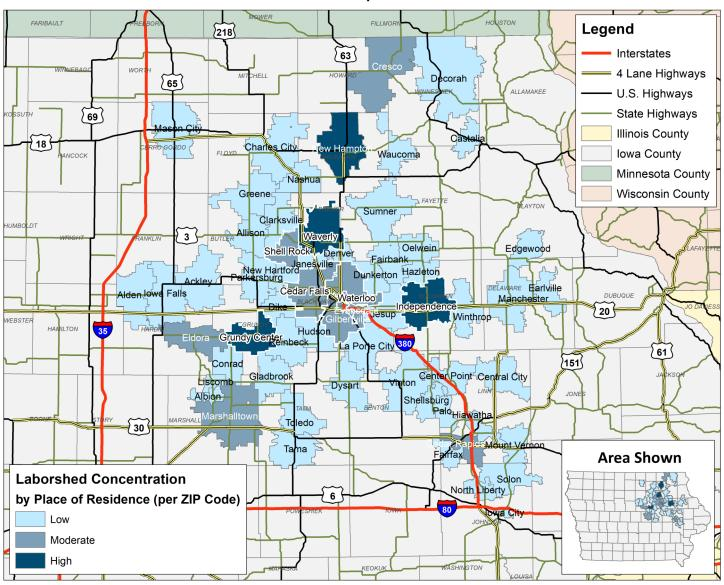
LABOR CHARACTERISTICS WAREHOUSE & DISTRIBUTION



CEDAR VALLEY REGIONAL LABORSHED AREA

CONCENTRATION OF RESPONDENTS WITHIN THE LABORSHED AREA WITH TRANSFERABLE EXPERIENCE/SKILLS BY PLACE OF RESIDENCE



Workers who have transferable experience/skills in the industry are currently commuting an average of 15 miles one way for work. Those who are likely to change/accept employment are willing to commute an average of 27 miles one way for the right employment opportunity.

FOR MORE INFORMATION REGARDING THE CEDAR VALLEY REGIONAL LABORSHED. CONTACT:



Cedar Valley Regional Partnership 360 Westfield Avenue, Suite 200 Waterloo, IA 50701 Phone: (319) 232-1156

Email: cedarvalleyregion@gmail.com www.cedarvalleyregion.com

LABOR CHARACTERISTICS

WAREHOUSE & DISTRIBUTION

ESTIMATED AVAILABLE LABOR PER OCCUPATIONAL CATEGORY:

- Automotive Body and Related Repairers 0.4%
- Automotive Service Technicians and Mechanics 4.2%
- Bus and Truck Mechanics and Diesel Engine Specialists 0.8%
- Cleaners of Vehicles and Equipment 0.4%
- Dispatchers, Except Police, Fire, and Ambulance 0.4%
- First-Line Supervisors of Mechanics, Installers, and Repairers 5.5%
- First-Line Supervisors of Production and Operating Workers 6.4%
- Heavy and Tractor-Trailer Truck Drivers 18.2%
- Industrial Machinery Mechanics 0.4%
- Industrial Truck and Tractor Operators 1.7%
- Inspectors, Testers, Sorters, Samplers, and Weighers 3.8%
- Installation, Maintenance, and Repair Workers, All Other 12.7%
- Laborers and Freight, Stock, and Material Movers, Hand 6.4%
- Light Truck or Delivery Services Drivers 2.5%
- Locomotive Engineers 0.4%
- Motor Vehicle Operators, All Other 0.4%
- Packers and Packagers, Hand 1.7%
- Production Workers, All Other 15.7%
- Production, Planning, and Expediting Clerks 3.4%
- Railroad Conductors and Yardmasters 0.4%
- Rail-Track Laying and Maintenance Equipment Operators 2.5%
- Shipping, Receiving, and Traffic Clerks 2.5%
- Team Assemblers 6.4%
- Transportation, Storage, and Distribution Managers 2.5%

UNDEREMPLOYMENT (ESTIMATED):

- Low hours 1.7%
- □ Low income 0.4%
- Mismatch of skills 9.3%
- Total 10.6%

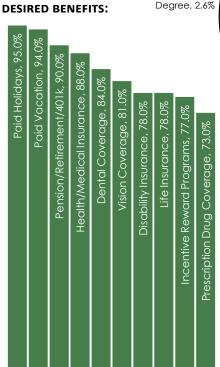
(Individuals counted only once when estimating Total Underemployment.)



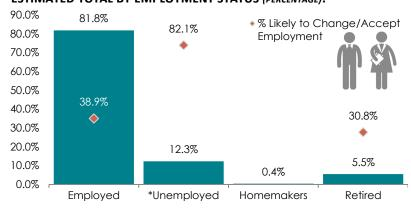
Employee Discount, 46.3%

CURRENT BENEFITS:

Health/Medical Insurance, 93.7%
Paid Holidays, 90.7%
Paid Vacation, 87.8%
Pension/Retirement/401k, 86.3%
Dental Coverage, 83.9%
Life Insurance, 79.0%
Vision Coverage, 79.0%
Prescription Drug Coverage, 60.0%



ESTIMATED TOTAL BY EMPLOYMENT STATUS (PERCENTAGE):

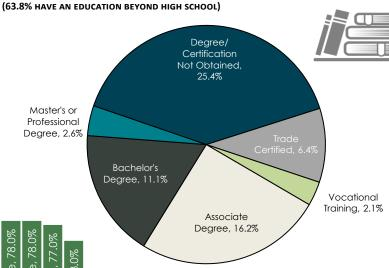


*Employment status is self-identified by the survey respondent. The unemployment percentage does not reflect the unemployment rate published by the U.S. Bureau of Labor Statistics, which applies a stricter definition.

EMPLOYMENT STATS:

- 73.3% paid an hourly wage
- 95.3% are/were employed full-time
- 4.7% are/were employed part-time
- 9.5% are/were self-employed
- 12.5% hold two or more jobs
- Currently working an average of 47 hours/week

EDUCATIONAL LEVEL:



TOP JOB SEARCH RESOURCES:

(For those seeking employment opportunities, by use.)

- Internet 74.9%
 - www.indeed.com
 - www.linkedin.com
 - www.facebook.com
 - www.iowaworks.gov
- Networking through friends, family or acquaintances 42.2%
- IowaWORKS Centers 30.9%
- Newspapers 22.4%



LABOR CHARACTERISTICS

WAREHOUSE & DISTRIBUTION

| OCCUPATION | OCCUPATIONAL CODE | MEAN WAGE | ENTRY WAGE | EXPERIENCED WAGE | MEDIAN WAGE | MEAN ANNUAL SALARY |
|--|----------------------|--------------|---------------|---------------------|----------------|-----------------------|
| Aircraft Mechanics and Service Technicians | 49-3011 | \$29.97 | \$23.50 | \$33.20 | \$31.03 | \$62,337 |
| Automotive Body and Related Repairers | 49-3021 | \$22.95 | \$14.92 | \$26.96 | \$21.54 | \$47,737 |
| Automotive Service Technicians and Mechanics | 49-3023 | \$21.74 | \$14.75 | \$25.23 | \$21.04 | \$45,216 |
| Bus and Truck Mechanics and Diesel Engine Specialists | 49-3031 | \$23.21 | \$15.89 | \$26.87 | \$23.47 | \$48,279 |
| Cargo and Freight Agents | 43-5011 | \$19.80 | \$14.74 | \$22.32 | \$18.74 | \$41,174 |
| Cleaners of Vehicles and Equipment | 53-7061 | \$14.11 | \$10.09 | \$16.12 | \$13.30 | \$29,349 |
| Conveyor Operators and Tenders | 53-7011 | \$18.49 | \$15.25 | \$20.11 | \$18.12 | \$38,461 |
| Dispatchers, Except Police, Fire, and Ambulance | 43-5032 | \$20.47 | \$12.70 | \$24.35 | \$18.52 | \$42,570 |
| First-Line Supervisors of Mechanics, Installers, and Repairers | 49-1011 | \$34.02 | \$22.72 | \$39.67 | \$32.48 | \$70,759 |
| First-Line Supervisors of Production and Operating Workers | 51-1011 | \$30.61 | \$20.44 | \$35.70 | \$28.56 | \$63,667 |
| Heavy and Tractor-Trailer Truck Drivers | 53-3032 | \$21.22 | \$15.16 | \$24.24 | \$19.31 | \$44,131 |
| HelpersInstallation, Maintenance, and Repair Workers | 49-9098 | \$17.24 | \$12.03 | \$19.85 | \$17.19 | \$35,868 |
| HelpersProduction Workers | 51-9198 | \$16.16 | \$12.98 | \$17.75 | \$16.03 | \$33,616 |
| Industrial Machinery Mechanics | 49-9041 | \$25.28 | \$19.17 | \$28.33 | \$25.45 | \$52,581 |
| Industrial Truck and Tractor Operators | 53-7051 | \$19.83 | \$16.05 | \$21.72 | \$19.55 | \$41,246 |
| Inspectors, Testers, Sorters, Samplers, and Weighers | 51-9061 | \$22.72 | \$15.82 | \$26.16 | \$21.87 | \$47,251 |
| Installation, Maintenance, and Repair Workers, All Other | 49-9099 | \$20.42 | \$14.37 | \$23.44 | \$19.13 | \$42,475 |
| Laborers and Freight, Stock, and Material Movers, Hand | 53-7062 | \$16.38 | \$11.89 | \$18.62 | \$16.22 | \$34,067 |
| Light Truck or Delivery Services Drivers | 53-3033 | \$17.24 | \$10.78 | \$20.47 | \$15.61 | \$35,857 |
| Logisticians | 13-1081 | \$34.88 | \$22.93 | \$40.85 | \$33.73 | \$72,543 |
| Machine Feeders and Offbearers | 53-7063 | \$23.44 | \$13.67 | \$28.33 | \$20.54 | \$48,757 |
| Maintenance and Repair Workers, General | 49-9071 | \$21.01 | \$13.77 | \$24.63 | \$20.69 | \$43,696 |
| Motor Vehicle Operators, All Other | 53-3099 | \$16.37 | \$12.79 | \$18.17 | \$14.74 | \$34,058 |
| Packers and Packagers, Hand | 53-7064 | \$15.23 | \$10.83 | \$17.43 | \$15.92 | \$31,675 |
| Production Workers, All Other | 51-9199 | \$15.13 | \$8.96 | \$18.22 | \$14.61 | \$31,474 |
| Production, Planning, and Expediting Clerks | 43-5061 | \$26.07 | \$17.70 | \$30.25 | \$24.79 | \$54,223 |
| Shipping, Receiving, and Traffic Clerks | 43-5071 | \$18.52 | \$13.10 | \$21.23 | \$17.98 | \$38,522 |
| Transportation, Storage, and Distribution Managers | 11-3071 | \$43.30 | \$30.01 | \$49.94 | \$39.34 | \$90,057 |
| Weighers, Measurers, Checkers, and Samplers, Recordkeeping | 43-5111 | \$17.51 | \$14.29 | \$19.13 | \$17.54 | \$36,430 |

The 2021 lowa Wage data for the Cedar Valley Regional Laborshed area was produced by the Labor Force & Occupational Analysis Bureau to provide communities local information on wages by occupation. The source of the wage and employment data is based on the May 2020 OES estimates. Additional occupational wage and employment data can be found at www.iowalmi.gov/laborshed.